BAUHU



Affordable, Sustainable Modular homes

Price Guide \$123,000 - \$137,000

One bedroom

Two bedroom







A charming, hurricane resistant modular building designed for residential and resort projects.

This home offers one or two bedrooms, both with en suite bathrooms and a central open plan living area with a galley kitchen. Aspacious covered terrace and a wealth of unique features makes for an attractive small home or a splendid guest cottage.





This versatile design is equally at home on a beach in the Caribbean, in Europe's countryside or overlooking the Mediterranean Sea.

Subtle architectural detailing ensures that the building blends perfectly with your chosen location. Choose from a selection of cladding styles and finishes to personalise this home.



At Home Anywhere

A self contained home or guest cottage. Resort or hotel accommodation or an Airbnb style rental opportunity, this home is a perfect solution.



Accessed by way of full width double glazed doors the open plan living room has ample space for seating and a dining table.

An open sided staircase provides access to the mezzanine guest bedroom and a fully vaulted ceiling provides a spacious feel to the property.

Natural tone flooring and high-quality finishes ensure an elegant and stylish feel to the property.

Behind the scenes are heavily insulated walls, solar controlling laminated glass windows, a robust steel framed structure and a complex selection of energy saving construction techniques designed to minimise running costs and ensure a comfortable, long lasting structure





The Kitchen





Bauhu homes are supplied with a custom-made kitchen package with base and wall cabinets and a composite countertop.

Base units are fully equipped with labour saving ergonomic features. A sink unit with a premium quality chrome mixer tap complete the inclusive kitchen package

Electrical appliances are optional and typically excluded for US 120v locations. Kitchens are supplied for gas or electric appliances.



Composite Countertop

The kitchen boasts an attractive, durable and hardwearing composite countertop

Solid Wood Cabinetry

Kitchen cabinets are white with Shaker style mouldings and have various storage features

Premium Quality Fittings

A high-quality kitchen mixer faucet complements an inset sink







The master bedroom, presented with a super king-sized bed offers an attractive and well-appointed room with a built-in double closet and ample space for additional furniture.

The master bedroom benefits from wide double glazed sliding doors which flood the room with light and provide direct access to the exterior terrace.

Finished in natural tones and with a choice flooring the master bedroom suite blends perfectly with the style of the property.

The Master Bedroom





The well thought out guest bedroom offers a comfortable and spacious bedroom with ample room for a dressing table and further free-standing furniture.

Presented with a king-sized bed this bedroom can also accept two single beds or alternative furnishing options.

The Guest Bedroom





Each en-suite bathroom offers a glass walled walk in shower and a suspended feature vanity unit with a composite countertop.

The bathrooms are supplied with premium quality white sanitary ware and a wall hung vanity unit.

Taps, shower and bathroom equipment accessories are polished chrome. The shower base is shallow tray, and the shower enclosure is toughened glass with aluminium trims. Wall tile finishes are included.



The Bathrooms



Two bedroom

Covered terrace area: 312ft2 / 29m2 Living room, kitchen: 183ft2 / 17m2 Master bedroom: 130ft2 / 12m2 Guest bedroom: 130ft2 / 12m2 Bathrooms: 54ft2 / 5m2

One bedroom

Covered terrace area: 510ft2 / 47m2 Living room, kitchen: 183ft2 / 17m2 Master bedroom: 130ft2 / 12m2 Bathrooms: 54ft2 / 5m2

*Sizes are approximate

Floorplans

Gross footprint: 861ft2 / 80m2





Features

At a glance...

The Coconut Cottage home model is supplied as a complete kit ready for assembly on site and benefits from many key features and finishes

- ✓ Light steel frame insulated roof
- ✓ Standing seam metal roof finish
- ✓ Hurricane resistant steel structure
- ✓ Thermal and acoustic insulated walls
- ✓ Low maintenance uPVC doors
- ✓ Double-glazed windows
- ✓ Impact resistant laminated glass
- ✓ Fiber cement / ETICs exterior siding
- ✓ Wall and ceiling paint finishes

- ✓ Natural stone style flooring
- ✓ White ceramic sanitary ware
- ✓ Polished chrome faucets
- ✓ Wall hung bathroom vanity units
- ✓ Shower closet wall tiling
- ✓ Base and wall kitchen cabinetry
- ✓ Composite panel interior doors
- ✓ Polished aluminium door furniture
- ✓ Terrace Railings (optional)
- ✓ *Terrace shade louvres (optional)*





Ceramics

Wall and floor finishes are supplied according to the Bauhu neutral ceramic selection, but you can choose your own tile finishes from our extensive catalogue








Like all Bauhu homes, our designers have carefully chosen a range of interior décor and finishes which are included with the home.

✓ *Wall hung gloss white vanity cabinet* ✓ *Composite vanity countertop and deck mounted mixer tap.* ✓ Wall mounted mirror with LED backlight ✓ Polished chrome basin mixer faucet ✓ White ceramic toilet with dual flush and soft close seat. ✓ White slimline shower tray with waste fitting.

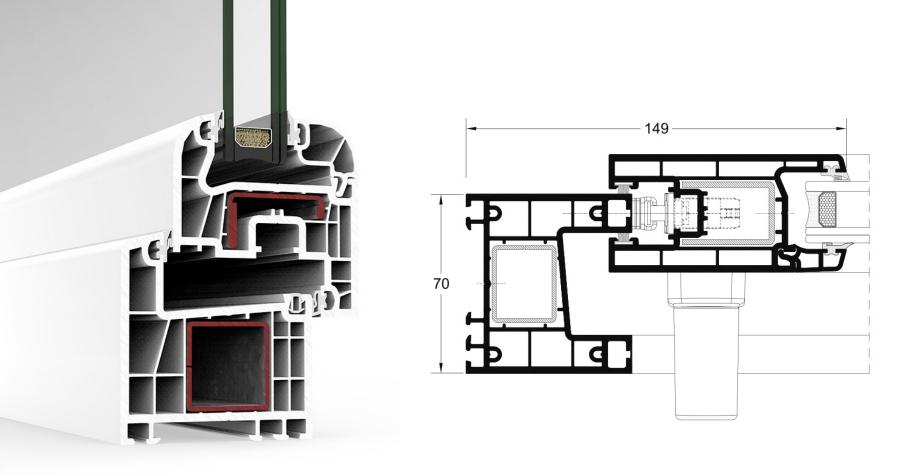
Sanitary Ware



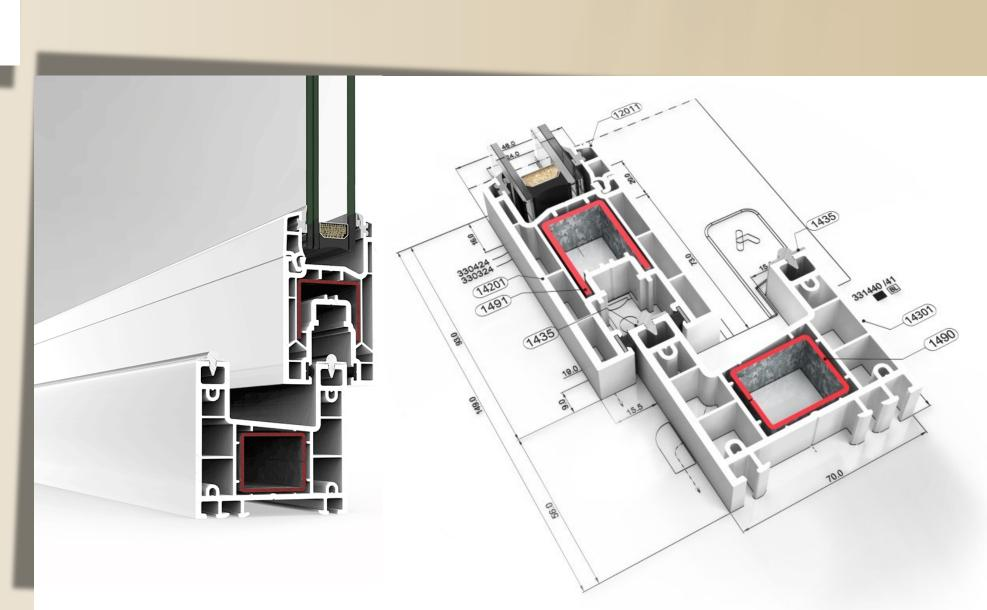


Glass

Impact resistant laminated glass Advanced architectural glazing



- Smooth sliding insulated window system \checkmark
- Double pane slide directions \checkmark
- Robust hinged window system \checkmark
- Super slim 70mm frame depth \checkmark
- Zero maintenance \checkmark
- Transmittance (Uw) from 1.3W/m2K \checkmark
- ✓ *Five profile inner chambers provide enhanced energy efficiency*



Windows

Premium quality PVC windows and sliding glass doors from industry leading manufacturers provide high levels of insulation and the stylish looks of an ultra slim frame.

What's more, PVC is a completely recyclable material.

BAUHU

About





Why Bauhu Modular...

Our buildings are made of steel, which is strong and is protected by a galvanized coating generally accepted to provide a time to first maintenance of a 100 years. With this highly effective galvanization process, steel profiles resist even the most humid regions.

They are packed with insulation, reducing energy consumption. Once clad the frame is not exposed to the elements and is airtight.

The kit is made in a factory and delivered in sections, so the structure can be erected very quickly. Buildings are engineered to ASCE 7-16 (The American Society of Civil Engineers Code) and designed for high wind and seismic locations.

The building envelope is watertight and airtight. The windows and doors are fitted with impact resistant glass. All the building materials are completely termite proof. Our wall panels are made in multiple layers of non-wood composite, insulation, air and moisture barriers and cement board siding or an ETICs system (External thermal insulation system)

The outer cladding protects not only against impact, but also provides fire resistance up to two hours. The patented, multi-layer, interlocking wall panel cladding system meets the stringent international construction standard criteria for thermal insulation, impact resistance, air and water infiltration, and wind load resistance.

All of the building components are recyclable. Each complete building fits inside standard sized shipping containers and a home can be ready for delivery in as little as ten weeks.





Designed to respond to global housing needs, Bauhu homes maximise the benefits of modular, off-site construction and take full advantage of factory-based batch manufacture as well as the economies of scale that can be achieved by bulk component and material sourcing.

The result is a reasonably priced home that satisfies building code criteria. Our homes are supplied as a complete kit incorporating the entire building envelope, sanitary ware, kitchen cabinetry, floor and wall finishes and decorative materials. Whilst no minimum order quantity is required, prices are dictated by order volume.

Affordability

Delivering affordability by design... Value Engineering



Rapidity



	ACTIVITIES	ASSIGNEE		TAGS		EH STAR	r DUI		DPD	95	Dec 2020 w52 13 14 15 16 17 18 19 20 21 22 23 24	25 26 27 28	w53 29 30 31 1 2	W1 3 4 5 6 7	8 9 10	W2 11 12 13 1	Jan 2021	W3 18 19 20 21	22 23 24 25	W4 26 27 28 29 30 31
	Order Phase:					- 14/De	t 14/D	ĸ		100%	Order Phase:									
1	Order Entry to the ERP Program					- 14/De	: 14/D	c		100%	Order Entry to the ERP Program									
	Design Phase:					- 15/De	01/M	r		100%	-	_	_	_	_	_	_	_	_	
з	Orawing Architectural Project					- 15/De	: 04/Ja	1	9	100%				Drawing	Architectur	al Project				
4	Projecting Hard Steel Laser Cutting and Welding Pr					• 05/Jar	08/Ja	1	3	100%				-	Projec	ting Hard St	teel Laser Cut	ing and Weld	ling Project	
5	Projecting Light Steel					05/Jar	13/Ja	i i	з	100%				+			Projecting Lig	ht Steel		
6	O Projecting Sheet Metal					+ 05/Jar	19 <i>4</i> ja	1	3	100%				*		Т		Proje	cting Sheet M	etal
7	Preparation of BIM					- 05/Jar	28/Ja	1	3	100%				4						Prepara
8	Preparation of Construction Drawing					- 11/Jar	01/Fe	ь	4	100%										
9	📀 Static Analysis Process					+ 14.jar	27/Ja	í.	5	100%						*				Static Analy
10	Projecting Facade Cladding, Doors and Windows					- 20/Jar	01/Ee	b	6	100%								4		
-11	Project Drawing due to Patio Addition					+ 16/Fe	01/M	ir		100%										
	Procurement Phase:					- 11/Ja	31/M	ır		79%							_	_	_	
13	📀 Supply of Laser Cutted Heavy Steel					- 11/Jar	01/Fe	Б	4	100%										
14	Supply of Light Steel Materials					= 14/jar	27/Ja	1	5	100%						L.				Supply of Li
15	Supply of Facade Cladding, Door Windows		DELAY 15 DA	AVS DUE TO PATIO AD	OTTON	+ 02/Fe	31/M	e	10	60%										
16	😋 Supply of Sheet Materials					- 06/Ma	23/M	e .		100%										
	Manufacturing Phase:					- 28/Ja	30/M	ir .		75%										
18	Roll Form Manufacturing					- 28/Jar	10/Fe	b	14	100%										4
19	Heavy Steel Welding Manufacturing					- 02/Fe	18/Ee	b	13	100%										
20	Srame Wall Magazine Manufacturing					+ 05/Fe	17/Fe	ь		100%										
21	💿 Door and Windows Lento Magazine Manufacturing					- 18/Fe	24/Fe	ь	20	100%										
22	Assembly Hard Steel One Samples for Type-1/2/3					• 19/Fe	26/Fe	Б	19	100%										
23	Connection Flange Manufacturing					- 25/Fe	03/M	é .	21	100%										
24	Combine Light Steel with Hard Steel Body					+ 01/Ma	08/M	r	22	100%										
25	📀 Mezzanine Connection Omega Manufacturing					= 04/Ma	08/M	r i	23	100%										
26	Rain Gutter Sheet Metal Manufacturing					 09/Ma 	12/M	e .	25	87%										
27	O Dismantling Wall and Hard Steel Body					- 09/Ma	16/M	ė.	24	52%										
28	G Fibercement Installation to Frame Wall					17/Ma	19/M	e	27	0%										
29	Galvanized Dipping Process					- 17/Ma	28/M	r	27	0%										
30	Plywood and EPS Installation					- 22/Mz	25/M	e .	28	0%										
31	STO Armat Installation					 26/Ma 	30/M	ir .	27	0%										
	Shipment Phase:					- 29/Ma	r 12/Ap	e		0%										
33	Preparation Of Shipment Check List					- 29/Ma	r 02/Ap	r	29	096										
34	O Loading Containers					- 05/Ap	12/Ag	r	33	096										

Precision engineered components guarantee accuracy ensuring rapid assembly on site, reducing global construction cost and providing absolute cost certainty. Each modular building is provided with a detailed step by step assembly guide to assist contractors in the assembly process.

Typically, one of our engineers is present on site to supervise during the structural assembly of the building. Alternatively, or own assembly of the building. team can carry out the installation

Manufacture

Delivery

WS W6	Feb 2021 w//	W8 W9	0 FW	Mar 2021	W12	W13	W14	Apr 2021
1 2 3 4 5 6 7 8 9 10 11 12	13 14 15 16 17 18 19 20 21	22 23 24 25 26 27 28 1 2 3 4 1	5 6 7 8 9 10 11 1 13 14	4 15 16 17 18 19 20 21	22 23 24 25 26 27	28 29 30 31 1	2 3 4 5 6 7 8 9 10 11 12 13 1	4 15 16 17 18
-		Design Phy	ase:					
ion of BIM Preparation of Construction Drawing is Process Projecting Facade Cladding, Doors an								
		Project Dra	awing due to Patio Addition					
Supply of Laser Cutted Heavy Steel hi Steel Materials						Ì	ocurement Phase:	
*						and the second s	pply of Facade Cladding, Door Windows	
					Supply of She			
Roll P	Territoria de la companya de la comp	T	One Samples for Type-1/2/3 nnection Flange Manufacturing Combine Light Stee Mezzanine Connec	T	acturing I and Hard Steel Body ement Installation to F	rame Wall Galvanized D Galvanized D	mat Installation Ship	oment Phase : ding Containers



Bauhu Homes are manufactured entirely from 100% recyclable materials and are designed to preserve the environment by providing exceptional thermal insulation performance, minimising running costs and reducing power consumption.

Sustainability

Keeping it green...

Protecting our planet one home at a time with a responsible selection of materials and sustainable architectural design:

- ✓ Zero wastage
- ✓ *Recyclable and recycled materials*
- ✓ Exceptional thermal and acoustic insulation
- ✓ Double glazed windows
- ✓ Impact resistant windows and doors
- ✓ Bioclimatic design
- ✓ Zero structural timber
- ✓ Low VOC finishes
- ✓ *Recycled plastics*

- ✓ *Rainwater recuperation*
- ✓ Natural ventilation
- ✓ Low E solar control glazing
- ✓ *Flat packed*
- ✓ Inert fiber cement siding
- ✓ Composite kitchen counter
- ✓ LED lighting (option)
- ✓ *Composite panel interior doors*
- ✓ Solar PV (option)
- ✓ Solar thermal water heating (option)













Our modular buildings are supplied in 'kit' format having been pre-assembled and checked prior to delivery. Each building is provided with an extensive 'step by step' assembly guide to ensure quick and simple erection on site.

Durability

Engineered to outperform...

A lightweight galvanized steel structure is used for external walls and internal partition walls (frames) according to structural calculations for the building type. These models incorporate a steel (HRS) structure which is hot dipped galvanized to eliminate corrosion in salty environments.



Our complete range of homes are engineered prone locations. They are made with a result of the second secon

Our complete range of homes are engineered for use in hurricane prone locations. They are made with a robust steel frame structure which is engineered according to the building code that applies in the build location.

For hurricane prone locations the modular construction system is designed for 180MPH wind loadings in coastal terrain category D exposure in full compliance with ASCE7-16 codes.

Each Bauhu home is supplied with a full structural engineering report and detailed architectural and construction plans

Climate Control

Support

Peace of mind...

Warranty

Our strict factory-based quality control ensures that completed buildings are thoroughly inspected prior to delivery.

Nevertheless, our buildings are fully guaranteed for two years in the case of manufacturing defects.

Third party supplier's component failure varies from two to thirty years.

Detailed limited warranty terms are available on request.

Traceability

Every component that goes into our modular buildings has a unique reference code making parts easy to identify.

Component codes are used in detailed shipping inventories and are referenced throughout the assembly guides and technical drawings.

Bar coding allows our architects to quickly identify components and assist with technical questions during the site assembly process.





This modular home is supplied in prefabricated 'flat pack kit' format and the building has been carefully designed so that all of the building components can be packed inside one 40' standard shipping container. Our logistics experts handle international transportation to the sea port of your choice.

ng arrives on

The building arrives on site with all the components required for the complete installation. The unique, patented, interlocking insulated steel frame panel system is incredibly easy to assemble allowing this building to be erected very quickly.


Our team can install the building, or it can be assembled by local contractors with the help of our detailed assembly guide, under the supervision of our experienced technicians.



Assembly

Accreditation

Compliance...



THE BAHAMAS MINISTRY OF PUBLIC WORKS

Approved by the Bahamas Ministry of Public Works



ORGANISATION OF EASTERN CARIBBEAN STATES

OECS building Code compliant



Design loads criteria for wind loadings ASCE7 - 16

ETAB

Building analysis and design for structural steel



International building code compliant







Bauhu provide an end-to-end bespoke architectural design, project planning and visualization service for homeowners, developers, resort and hotel operators

Architectural & Design support



BAUHU

The Next





ASCE 7-16 COMPLIANT MODULAR HOMES BAUHU YOUR NEW BAUHU HOME

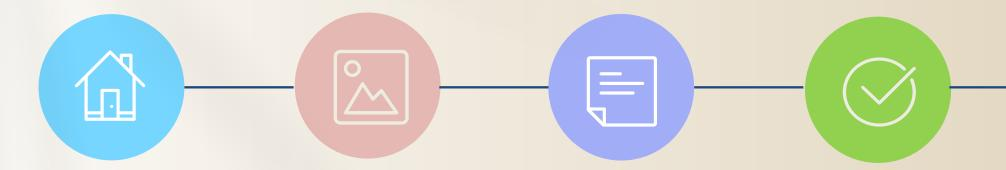
There are several steps to be completed in order to proceed with your new home purchase

YOUR LAND

Identify and secure the land that you intend to build on

YOUR PERMIT

Submit our building plans and your foundation plans to get a building permit



YOUR DESIGN

Select the Bauhu home design that you want to purchase and place your order

YOUR SURVEY

Your building lot is surveyed to understand the ground conditions and design a foundation

YOUR HOME

Take delivery of your new all inclusive Bauhu modular home



YOUR ORDER

We manufacture your fully code compliant home designed for your site location

BAUHU ASCE 7-16 COMPLIANT MODULAR HOMES

PREPARATION

A simple roadmap to preparing for your new home

	YOUR DESIGN
The land that you to be surveyed architect can un topolog	Once you have chosen the Bauhu home design you prefer you can choose from the available décor and finish options. We will confirm your choices with a detailed supply scope.
	YOUR FOUNDATIONS
With an approv compliant archite the permittin authorities a	Our homes are designed to comply with locally applicable building codes. Your foundations need to be as strong as the building we supply so a local engineer must design

ou have acquired for your new home needs ed so that a competent local engineer or understand the ground conditions and the bgy of the site you are building on.

YOUR PERMIT

oved foundation design and our fully code tectural drawings, we can be confident that ng process will be approved by the local and we can commence manufacture.

ASCE 7-16 COMPLIANT MODULAR HOMES BAUHU MANUFACTURE and DELIVERY

With architectural plans, a fixed scope of supply and permits in place we can begin manufacturing your new home. Procurement and fabrication takes approximately ten weeks after which the building is packaged for transportation and readied for dispatch.

YOUR ORDER

During the manufacturing phase, we assemble your complete home in the factory and check each component. Kitchen cabinetry, bathrooms and décor items are built and prepared for final on-site assembly.


AFTER MARKET ASSISTANCE

Each Bauhu home is supplied with an extensive packing list, a range of tools and installation materials and a detailed step by step assembly guide for your building contractor or yourself if you are carrying out the assembly yourself. Bauhu modular homes are supported by local representatives in several locations worldwide who can assist and advise on contractor works, the assembly process and offer guidance on furnishings and periodic maintenance.

- After a thorough inspection by third party quality controllers, the finished building and materials are packaged and loaded into shipping containers for onward
 - transportation to your location.

BAUHU ASCE 7-16 COMPLIANT MODULAR HOMES THE SUPPLY PROCESS

We follow a simple payment procedure from order to completion for 'off the shelf' home designs. Once you have chosen your preferred décor and finishes, we provide detailed architectural drawings and structural plans to assist in the foundation design and permitting process. When you are ready to proceed we carry out the manufacture of your home and arrange transportation to your location.



ORDERING

Place your order for the home that you have selected with a deposit payment of 35% Choose your décor and finishes options. Receive a supply scope, detailed plans and supply contract.

PERMITTING

Bauhu provides structural and technical information to assist local architects or engineers to design foundations and obtain building permits. When you are ready we begin manufacture.

MANUFACTURE

The materials procurement and manufacturing process require approximately eight weeks to complete. An Interim payment of 35% is requested midway through this process

DELIVERY

When manufacture is completed your home is inspected, loaded for shipping and insured by Lloyds for transit at replacement value. The balance payment of 20% is requested prior to delivery

Developers

Resorts, hotels and residential developments can benefit greatly from the speed and economies of scale associated with modular construction

Contact us to discuss our project design, planning, visualisation and marketing services

Contact Us

Email: contact@bauhu.com Website: https://bauhu.com Telephone: (+44) 7949 345 478

